

FITTING ROOM SYSTEMS AND MIRROR KITS





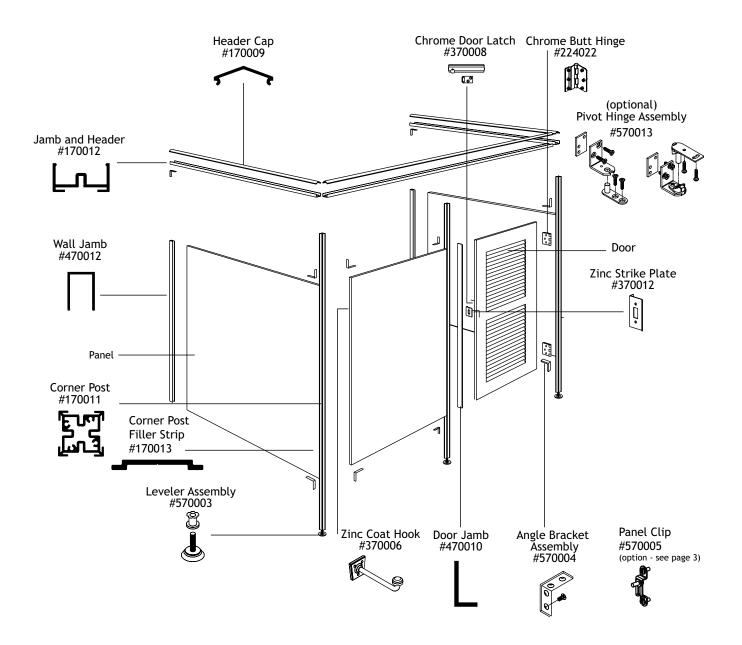
Fitting Room Systems & Mirror Kits

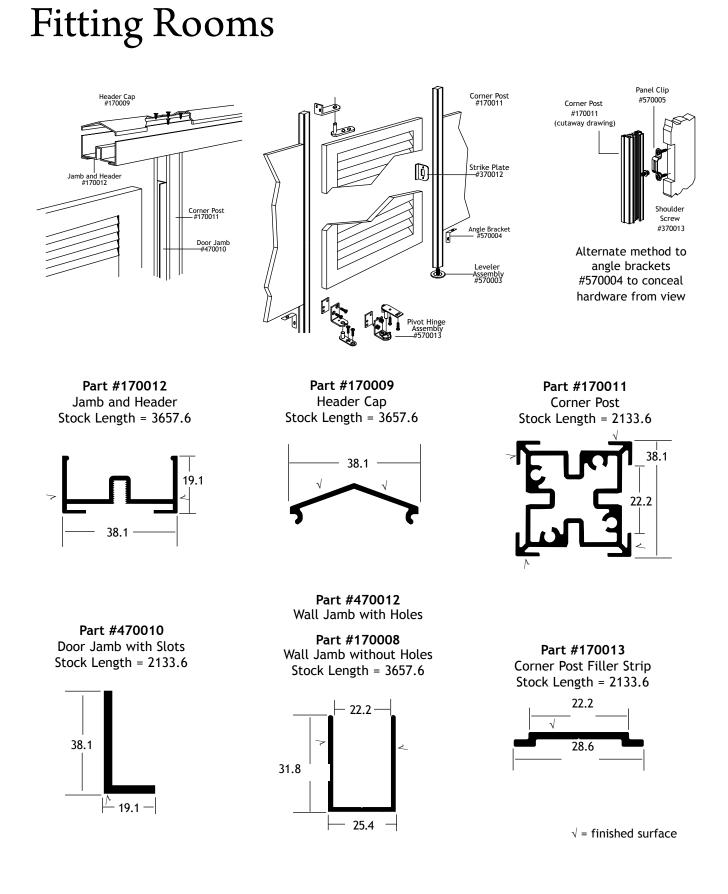
Stylmark offers sturdy, high-quality fitting room systems designed to fit together easily and quickly allowing for rapid field installation. With the flexibility of our post-andpanel system, you can create unique, cost-effective and modular designs in numerous store areas.

Fitting Rooms	2
Fitting Room Mirror Kits	5
Slim Profile Lit Mirror	7
Tri-Vue Mirror	8
Mirror Frames	10
Mirror Trims	12

Fitting Rooms

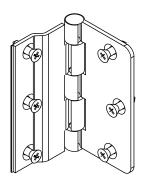
Stylmark offers components and hardware that can be used to create a variety of custom fitting room configurations. Fitting room extrusions are sold in stock length material or material may be fabricated to meet your specific requirements.





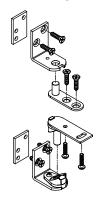
Fitting Rooms

Part #224022 Chrome Plated Butt Hinge Use for heavier doors.

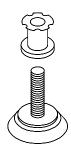


Part #570013

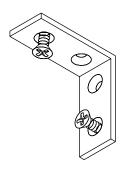
Brass Plated Pivot Hinge Assembly Use for light duty or covered doors, not exceeding 15.9kg.

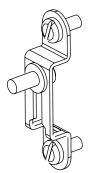


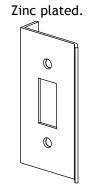
Part #570003 Leveler Assembly Used to assure easy adjustability.



Part #570004 Angle Bracket Bracket supports can be used to attach panels to posts. Anodized to match. Part #570005 Panel Clip Used as an alternative method of attaching panels to posts. Includes hardware and 4 clips. Part #370012 Zinc Strike Plate Latches are designed for easy, secure installations. Includes screws.





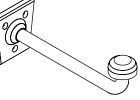


Part #370008 Chrome Door Latch



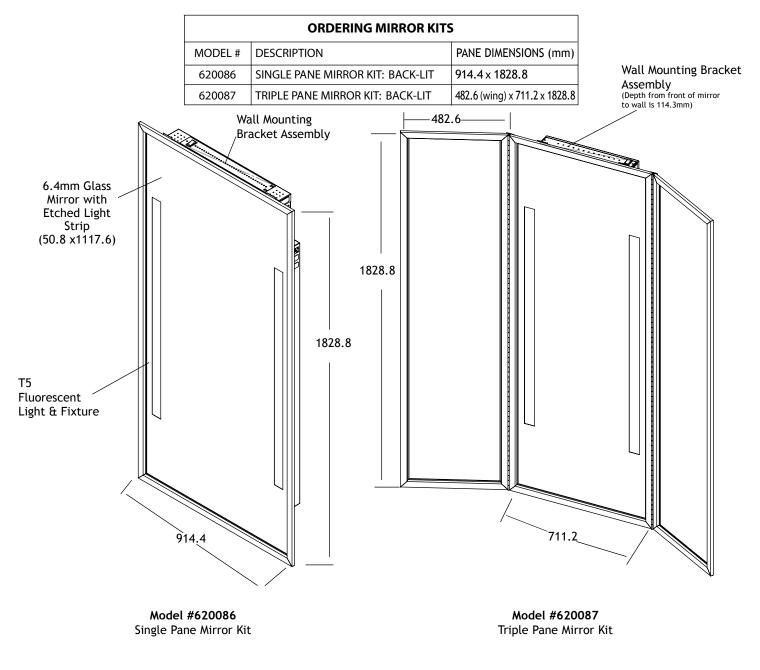
O \bigcirc

Part #370006 Zinc Coat Hook



Fitting Room Mirror Kits

Mirror kits from Stylmark come fully glazed and ready to install. Available in standard single pane or triple pane sizes with or without back-lighting, these mirrors expand the visual space of any room while providing elegant functionality.



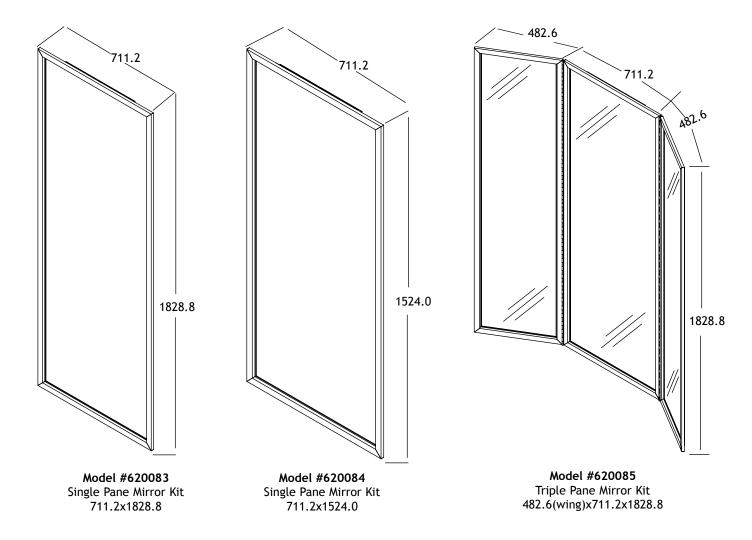
Notes: • Power requirements - 120VAC, 60 HZ, 0.26A (per lamp)

- Stylmark Mirror Kit Model #620086 and #620087 are ETL listed per UL Standards.

MIRRKT

Fitting Room Mirror Kits

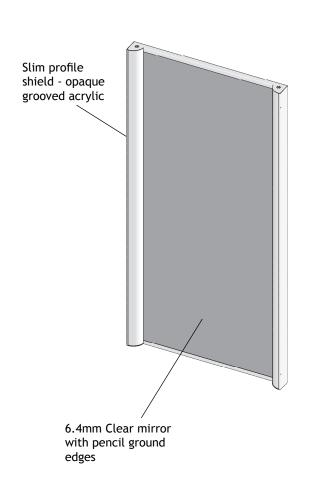
ORDERING MIRROR KITS		
MODEL #	DESCRIPTION	PANE DIMENSIONS (mm)
620083	SINGLE PANE MIRROR KIT	711.2 × 1828.8
620084	SINGLE PANE MIRROR KIT	711.2 × 1524.0
620085	TRIPLE PANE MIRROR KIT	482.6(wing) x 711.2 x 1828.8



Slim Profile Lit Mirror

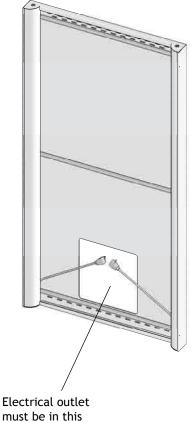
Our new slim lit mirror from Stylmark comes ready to install. Designed to extend only 76.2mm from the wall, these mirrors expand the visual space of any room while providing elegant functionality.

MODEL #	DESCRIPTION	PANE DIMENSIONS (mm)
620088-4047	SLIM LIT MIRROR KIT - WHITE	812.8 X 1524.0
620088-4048	SLIM LIT MIRROR KIT - BRIGHT SILVER	812.8 X 1524.0



Slim Profile Lit Mirror





I.



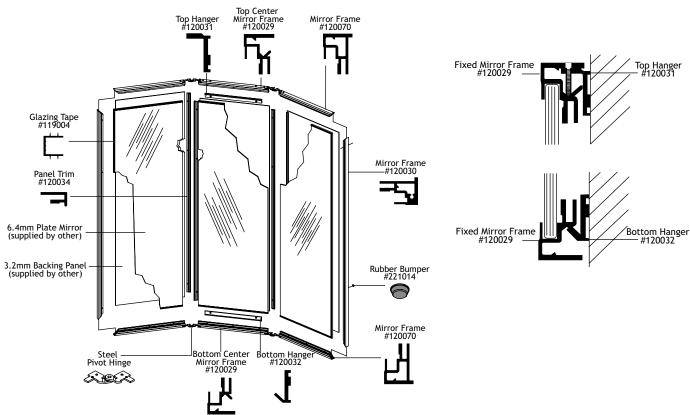
Notes: • Stylmark Slim Lit Mirror is UL listed.

Tri-Vue Mirror

Stylmark designed our Tri-Vue Mirror Frames to maximize mirror space without metal mullions to obstruct the view. Each wing opens silently at the touch of the finger and a discreet steel pivot hinge provides increased stability. Frames components can be fabricated to meet custom size requirements.

ORDERING TRI-VUE MIRRORS		
MODEL #	DESCRIPTION	DIMENSIONS
620033	TRI-VUE MIRROR	LEFT WING WIDTH
		RIGHT WING WIDTH
		CENTER PANEL WIDTH
		OVERALL HEIGHT

Part #620033 Tri-Vue Mirror Assembly

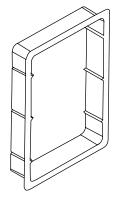


- Wings should not exceed 558.8mm in width or 20.4kg in weight (equivalent to a 558.8mm x 2133.6mm wing panel glazed with a 6.4mm mirror).
 - Extra lead time may be required for mirrors with wings exceeding 558.8mm x 1676.4mm.
 - Mirror wings should not exceed 20.4kg.
 - Contact Stylmark Customer Service for assistance with glass sizes.

Tri-Vue Mirror

Part # 360001 Cabinet Box Size: 400.1 W x 603.3 H x 101.6 D

Stylmark's one piece cabinet boxes are produced from high-impact, moisture resistant white plastic. The smooth surfaces are designed to clean quickly and easily with a damp cloth.



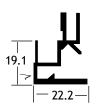
Part #119004 6.4mm Black Vinyl Glazing Tape



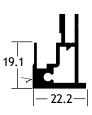
Part	#221	014
Gray	/ Bum	per



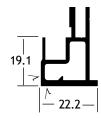
Part #120029 Fixed Mirror Frame



Part #120030 Tri-Vue Frame Part #120031 Top Hanger



Part #120070 Tri-Vue Wing Horizontal



Part #120032 Bottom Hanger



Part #120034 Panel Trim



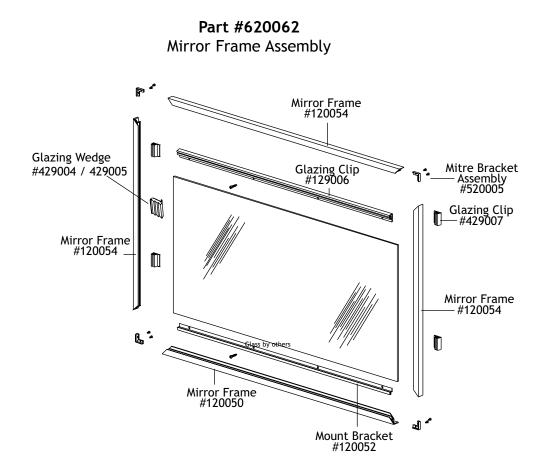
 $\boldsymbol{\sqrt{}}$ = finished surface

TV01

Mirror Frames

Stylmark's mirror frames allow for easy assembly, glazing and installation on-site. When placed in the mounting bracket, the installed mirrors are theft-proof. Mirror frame components are sold in 3657.6mm stock lengths or material may be fabricated to meet your specific requirements.

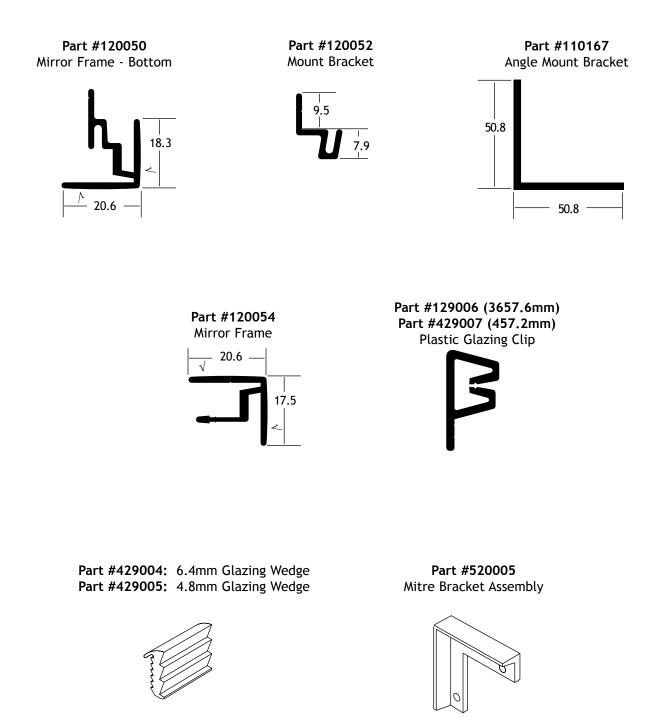
ORDERING MIRROR FRAMES		
MODEL #	DESCRIPTION	DIMENSIONS: WIDTH x HEIGHT
620062	MIRROR FRAME	PROVIDE MIRROR OR FRAME DIMENSIONS



Notes:

- Frame size min / max dimensions are 254.0mm x 3657.6mm
 - Mirror sizes will be provided on order acknowledgement from Stymark
 - Mirror frame materials can be ordered in 3657.6mm lengths for customer fabrication

Mirror Frames

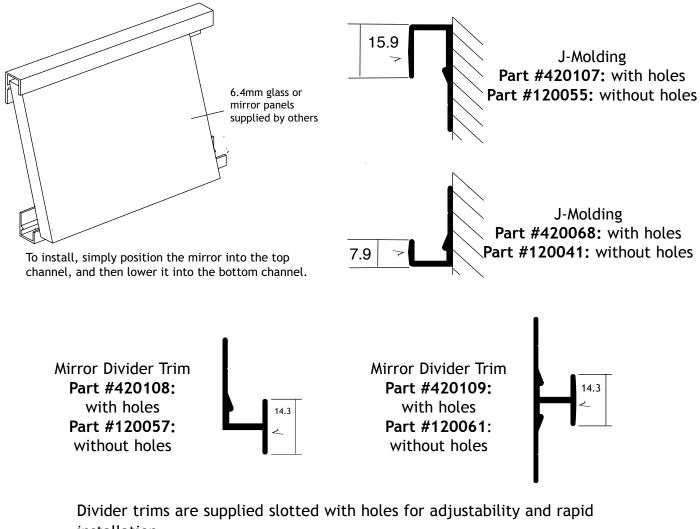


= finished surface

TV01

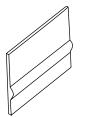
Mirror Trims

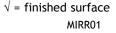
Stylmark's Mirror Trims offer beautiful options for protecting and trimming mirrors and mirrored walls. Our J-Molding may be used at the top and bottom of a floor to ceiling mirror application. When a horizontal or vertical accent is required, use one of our two Division Trims. Mirror Trim products may be ordered in 3657.6mm stock lengths, or pre-cut to your desired length.



installation.

Stylmark's J-Molding and Divider Trims feature a raised ridge to protect the mirror backing.

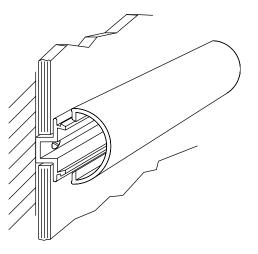


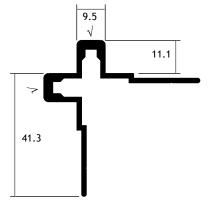


Mirror Trims

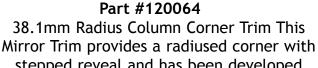
Part #420110: Corner Column Trim with slots Part #120063: Corner Column Trim without slots This Mirror Trim features slotting measuring 3.6mm x 15.5mm. Slots are set 25.4mm on center, beginning 457.2mm from one end and continuing for another 1676.4mm. It accepts Capital B-line (2300 series) and Crown Le-Mans series brackets (by others). This molding will not accept K.V. Bracket 160 or 161.

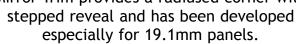
Part #410466: Recessed Trim Base Design a mirrored wall with your favorite Stylmark Trim Maker shapes. By using this recessed trim base, a 6.4mm mirror fits perfectly between your wall and our trim. See our Architectural Trim and Moldings brochure for choices of trims.





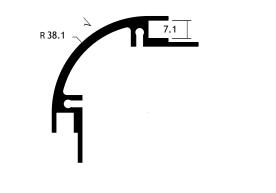
Part #110184 38.1mm Radius Cover Trim This trim allows you to soften a harsh corner while providing a durable and protective edge.





19.1

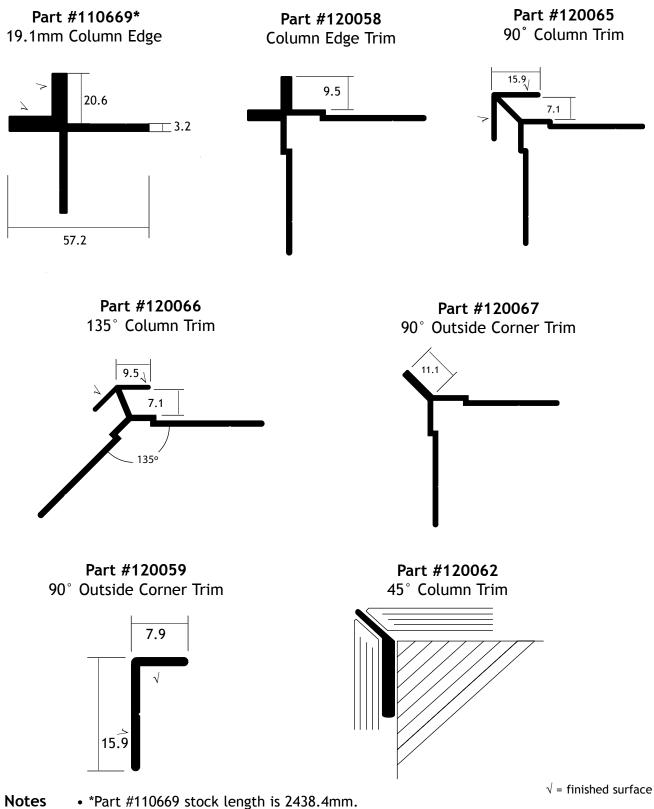
R 38.1



 $\sqrt{}$ = finished surface

TV01

Mirror Trims



MIRR01

(This page is intentionally left blank.)



Flexible • Collaborative • Transformative • Solutions

For companies that need more than "just the components", Stylmark is a versatile manufacturer that creates the spectrum of essential elements - to create comprehensive and distinctive lifestyle environments.

> Architectural Trim & Moldings Backlit Displays & Transparency Frames Complete Solutions & Specialty Fixtures Fitting Room Systems & Mirror Kits Framing & Partition Systems Hardware & Accessories Shelving Showcases